



NATIONAL HEALTH & MORBIDITY SURVEY

# MATERNAL AND CHILD HEALTH KEY FINDINGS

© 2023, Institute for Public Health, National Institutes of Health, Ministry of Health Malaysia, Selangor.

National Library of Malaysia

Cataloguing-in-Publication Data

National Health and Morbidity Survey 2022: Maternal and Child (NMRR-20-959-53329) Health Malaysia

MOH/S/IKU/201.23(TR)-e

#### Disclaimer:

The views expressed in this infographic booklet are those of the authors alone and do not necessarily represent the opinions of the other investigators participating in the survey, nor the view or policy of the Ministry of Health Malaysia.

#### Suggested citation:

Institute for Public Health (IPH) 2023. National Health and Morbidity Survey (NHMS) 2022: Maternal and Child Health – Key Findings

#### Published and distributed by:

Institute for Public Health National Institutes of Health Ministry of Health Malaysia Blok B5 & B6, Kompleks NIH, No1, Jalan Setia Murni U13/52, Seksyen U13 Bandar Setia Alam, 40170 Shah Alam, Selangor.

Tel: +603 3362 8787

Email: nhms2021.iku@moh.gov.my

Use and dissemination of this document is encouraged. However, reproduced copies may not be used for commercial purposes.

The authors would like to thank the Director General of Health Malaysia for permission to publish this document

## **List of Infographics**

	<b>3</b> 1
01	Overview of NHMS 2022: MCH Mohd Shaiful Azlan Kassim, Mohammad Aznuddin Abd Razak
02	Antenatal Care Muhamad Khairul Nazrin Khalil, S Maria Awaluddin, Wan Sharifah Ainin Wan Jusoh, Mohd Shaiful Azlan Kassim
03	Pregnancy Comorbidities Kishwen Kanna Yoga Ratnam, Chong Chean Tat, Hamizatul Akmal Abd Hamid, Wan Kim Sui, Halizah Mat Rifin, Lalitha Palaniveloo, Muhammad Fadhli Mohd Yusoff
04	Pre-Pregnancy Care Maznieda Mahjom, Mohd Shaiful Azlan Kassim, Majdah Mohamed, Sarah Awang Dahlan, Tuan Mohd Amin Tuan Lah, Noor Syaqilah Shawaluddin
05	Intrapartum Care Liew Siaw Hun, Mohd Shaiful Azlan Kassim
06	<b>Postnatal Care</b> Muhammad Solihin Rezali, Mohammad Aznuddin Abd Razak, Lai Wai Kent, Rafidah Ali, Norhafizah Sahril
07	Infant And Young Child Feeding and Anaemia Khairul Hasnan Amali, Suhaila Abdul Ghaffar, Nor Azian Mohd Zaki, Ahmad Ali Zainuddin
08	Oral Health Hasimah Ismail, Hamizatul Akmal Abd Hamid, Nurulasmak Mohamed, Nur Faraeein Zainal Abidin, Mohd Hazrin bin Hasim@Hashim, Faizul Akmal Abdul Rahim, Mohd Farihan Md Yatim, Habibah Yacob@Ya'akub
09	Child Morbidities Chan Yee Mang, Khaw Wan Fei, Suhaila Abdul Ghaffar, Mohd Hatta Abdul Mutalip
10	Child Discipline Shubash Shander Ganapathy, Muhammad Hanafi Bakri, Nurul Haniyah Rosslan, Norzawati Yoep
11	Nutritional Status Sulhariza Husni Zain, Ahmad Ali Zainuddin, Murnizar Mokhtar, Nurul Huda Ibrahim, Azli Baharudin, Syafinaz Mohd Sallehuddin, Nurzaime Zulaily, Lai Wai Kent
12	Child Development  Nur Hamizah Nasaruddin, Sharifah Nazeera Syed Anera, Mohd Amierul Fikri Mahmud, Noor Syaqilah Shawaluddin
13	Vaccination Coverage and Vaccine Hesitancy Muhammad Azri Adam Adnan, Chong Zhuo Lin, Nor'ain Ab Wahab, Eida Nurhadzira Muhammad, Norliza Shamsuddin
14	Contraception  Mohd Shaiful Azlan Kassim, Norhafizah Sahril, Wan Sarifah Ainin Wan Jusoh, Norlaila Hamid, Fazila Haryati Ahmad, Mohamad Aznuddin Abd Razak, Norliza Shamsuddin, Chan Ying Ying, Noor Aliza Lodz

#### Intimate Partner Violence

Hamizatul Akmal Abd Hamid, Mohd Ruhaizie Riyadzi, Muhammad Fadhli Bin Mohd Yusoff, Chan Ying Ying, Tania Gayle Robert Lourdes, Thamil Arasu Saminathan



## OVERVIEW OF THE SURVEY

Survey that aimed to assess health status among women and children in Malaysia First survey in 2016



Second in **2022** 



All States & Federal Territories

Involved

1,029

**Areas** 

13,832

Houses

Overall response rate

74.9%

1,877
Women Reproductive
15-49 years



6,360
Mothers



**17,176**Children 0-5 years



#### DATA COLLECTION



From 8/8 to 31/10



Data collection using mobile devices



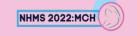
Adapt standard questionnaire from UNICFF



49 field supervisors 140 research assistants 130 nurses

#### **TOPICS COVERED**

- Care During Pregnancy
- Care During Child Birth
- Care After Child Birth
- Women Reproductive Health
- Vaccination
- Nutritional Status
- ▶ Infant & Young Child Feeding Practice
- Child Development
- Child Diseases
- Ohild Discipline
- Child Oral Health
- Angemia





## PREGNANCY CARE IS A PRIORITY



#### Pregnancy care of at least four visits

**97.4%** → **98.1%** 

2016

2022



Early pregnancy care within the first three months

**69.1% → 77.0%** 

2016

2022

Almost all mothers received pregnancy care assessments as follows:



**Physical** examination



**Blood** pressure check-up



**Urine test** 



**Blood test** 



**Ultrasound** 



Health education



Pregnancy care during the COVID-19 pandemic

96.9%

Mothers reported unaffected pregnancy care appointments

# O3 CONCERNING COMPLICATIONS DURING PREGNANCY

# Diabetes in Pregnancy







**27.1%**2022

#### **High Blood Pressure in Pregnancy**







6.5%

#### **Anaemia in Pregnancy**











#### PRE-PREGNANCY CARE ENSURING THE CONTINUITY OF WOMEN'S HEALTHCARE




1 in 10 of women had selected diseases\* before their last pregnancy





90%

received advice on risks related to the disease and pregnancy



- **Hypertension**
- **Diabetes mellitus**
- **Heart disease**
- **Thalassemia**
- **Thyroid disease**
- **Asthma** 
  - Seizures
- **Epilepsy**





64%

were advised to delay pregnancy



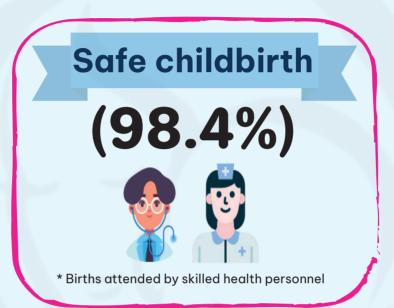


received advice on contraceptive





# SAFE CHILDBIRTH PRACTICES FOR A HEALTHY BABY AND MOTHER





#### Type of childbirth



Normal / Breech



Vacuum / forceps Caesarean section





11.2%

9,415


mothers had depression after childbirth



Unfortunately,

9 in 10

mothers unaware of their conditions



#### This was more common among:



Mothers living in urban areas



Younger age mothers



#### Complementary feeding practices (6 months - 2 years)

64.3%

Consumed at least 5 of 8 food groups



Breast milk



Dairy products (milk, infant formula, yogurt, cheese)



Grains, potato



Vegetables and vitamin A-rich fruits (mango, papaya, pumpkin, carrot)



Beans. peas, nuts



Other fruits and vegetables



Meat. fish. poultry



Eggs

78.6%

Children received solid, semi-solid and soft food a minimum number of times.

#### Recommendation:



Breastfed children:

- 6-8 months 2 times/day 9-23 months 3 times/day



Non-breastfed children:

• 6-23 months - 4 times/day

#### **Anaemia among children**





# ARE FOR ORAL HEALTH



mothers never clean their baby's gum \* children age below 6 months

children mother never brought their child to be examined and treated at dental clinic

\* children age 12 months and above





Why mothers did not bring the child for dental treatment?

\* children age 12 months and above

No dental problem





Too young

Child is afraid



Only

mothers believe that the ideal age for a child's first dental check-up is less than 1 year old





## **Diarrhoea**

3 or more loose/watery stool per day



75,000

children affected



2 in 5 received ORS

# **Lung Infection**

cough and fast breathing or difficulty breathing



34,000

children affected



99.5%

sought advice or treatment from health facility





2 in 3 are exposed to violent punishment

25.6% 32.7%

Aggressive Verbal Punishment

Both

8.1%

Physical **Punishment** 



Boys are exposed to violent punishment



Children ages 4 to 5 are exposed to violent punishment



# THE DOUBLE BURDEN OF MALNUTRITION

6.0% are overweight







80.3%

parents unaware their children are overweight



26.4%

parents have tried to increase weight of their overweight children



**7.5**%

parents have tried to reduce weight of their overweight children















11.8% 10.2%

. . . . . . . .



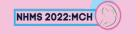
74.4%

parents unaware their children are too thin for height



42.6%

parents have tried to increase weight of their thin children






# DEVELOPMENTAL DELAY IN CHILDREN

7.4% - satt

of children below 5 years old experienced delays in reaching expected developmental skills, compared to others of the same age









# 13

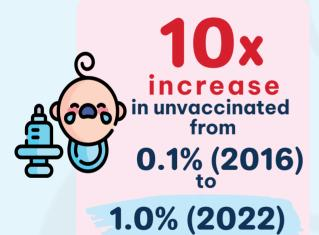
# VACCINATION: PREVENTION IS KEY

## Complete vaccination schedule

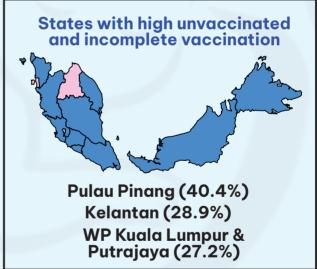
\*based on the National Immunisation Programme (NIP)



Children aged 12–23 months who completed vaccination schedule confirmed by the child health record book and self-reported by the parent



2.5x increase in incomplete vaccination from 4.5% (2016) to 12.0% (2022)







# UNPLANNED NO MORE

33.0%

women had unplanned pregnancy

26.7%

did not get family planning as they needed

34.5%

of women current used modern contraceptive methods

#### Modern methods used:



45.8% Pills



8.5%
Intrauterine
Device
(IUD)



22.8% Injectables



**7.6**% Implant





12.5% Male Condoms





2.8%
Female
Condoms



### LOVE SHOULD NOT HURT



# Nearly 500,000

women in Malaysia have experienced violence by their partners

Lifetime

**Past One Year** 



5.9%

3.5%

**Emotional Violence** 



3.6%

1.6%

Physical Violence

1.6%

0.8%

**Sexual Violence** 

1 in 5 women experienced controlling behaviour by their partners



#### **Institute for Public Health**

National Institutes of Health Ministry of Health Malaysia Blok B5 & B6, Kompleks NIH, No1, Jalan Setia Murni U13/52, Seksyen U13 Bandar Setia Alam, 40170 Shah Alam, Selangor.

Tel: **+603-3362 8787** Email: **nhms2021.iku@moh.gov.my**